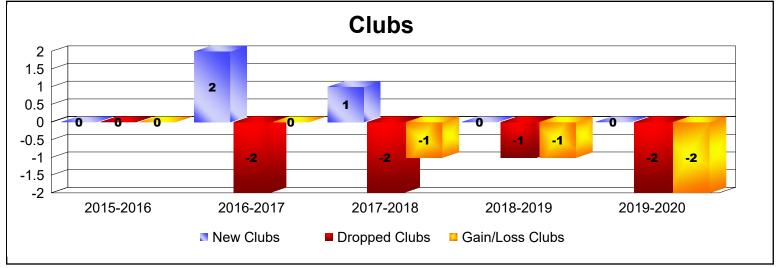
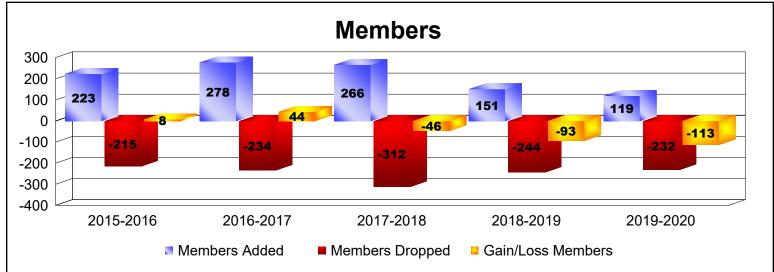
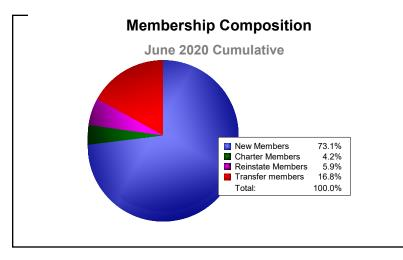
District 19 C

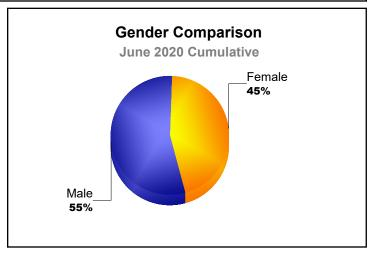
As of June 2020 Cumulative

Year	New Clubs	Dropped Clubs	Gain/ Loss Clubs	New Members	Charter Members	Reinstate Members	Transfer Members	Total Member Added	Total Members Dropped	Gain/ Loss Members
2015-2016	0	0	0	194	2	12	15	223	-215	8
2016-2017	2	-2	0	186	65	14	13	278	-234	44
2017-2018	1	-2	-1	190	35	6	35	266	-312	-46
2018-2019	0	-1	-1	128	1	11	11	151	-244	-93
2019-2020	0	-2	-2	87	5	7	20	119	-232	-113
Average	1	-1	-1	157	22	10	19	207	-247	-40









MBR0065 Page 1 of 1 7/7/2020 3:39:11AM